

Deliver to: Name: Street: Town: Postal code: E-Mail: Tel: Fax: Marked for: Sunrise order no: • = Standard = Cost option • = Standard = Cost option • = No cost option Max. user weight: 140 kg USER WEIGHT kg Mandatory information to ensure correct configuration Base Price surements without cushion) de frame tube)
Town: Postal code: E-Mail: Tel: Fax: Marked for: Sunrise order no: sunrise order no: = Standard = Cost option Max. user weight: 140 kg USER WEIGHT kg Mandatory information to ensure correct configuration Base Price surements without cushion) de frame tube)
Tel: Fax: Marked for: Sunrise order no: Sunrise order no: = Cost option • = Standard = Cost option • = No cost option = Cost option Max. user weight: 140 kg USER WEIGHT kg Mandatory information to ensure correct configuration Base Price surements without cushion) de frame tube) 480 500 520
Marked for: Sunrise order no: • = Standard = Cost option • = No cost option Max. user weight: 140 kg USER WEIGHT kg Mandatory information to ensure correct configuration Base Price surements without cushion) de frame tube) 480 500 520
Sunrise order no: • = Standard = Cost option • = No cost option Max. user weight: 140 kg USER WEIGHT kg Mandatory information to ensure correct configuration Base Price surements without cushion) de frame tube) 480 500 520
 Standard = Cost option No cost option Max. user weight: 140 kg USER WEIGHT kg Mandatory information to ensure correct configuration Base Price surements without cushion) frame tube) 500 520 540
 No cost option Max. user weight: 140 kg USER WEIGHT kg Mandatory information to ensure correct configuration Base Price surements without cushion) de frame tube) 480 500 520 540
USER WEIGHT kg Mandatory information to ensure correct configuration Base Price surements without cushion) de frame tube) 480 500 520 540
USER WEIGHT kg Mandatory information to ensure correct configuration Base Price surements without cushion) de frame tube) 480 500 520 540
Base Price surements without cushion) de frame tube) 480 500 520 540
surements without cushion) de frame tube) 480 500 520 540
de frame tube) 480 500 520 540
480 500 520 540
500
No upcharge in combination with SW 520 & 540 mm
or size
Image Image Image Image Image Image Image Image Image Image Image Image Image Image Image Image Image Image Image Image Image Image Image Image Image Image Image Image Image Image Image Image Image Image Image Image Image Image Image Image Image Image Image Image Image Image Image Image Image Image Image Image Image Image Image Image Image Image Image Image Image Image Image Image Image Image Image Image Image Image Image Image Image Image Image Image Image Image Image <
Image: selection of the selection
Image: second
or s

 (a paprox. 10 - 20 mm altogether) (b of the wheelchair: From outside frame tube to outside frame tube. (c paprox. 10 - 20 mm altogether) (f) or the user: When sitting upright: leave space for 2 - 3 lingers between front edge of the seat upholstery and back of knee (approx. 30 - 60 mm). Care must be taken with adj. upholstery. (c) of the wheelchair: From back tube to front of seat upholstery. (f) of the user: When sitting with 90° kneeangle: From back of knee to bottom of shoe sole. (f) of the user: Prom back of knee to bottom of shoe sole. (min. 30 mm longer than user measurement) Remember to include the cushion height. (min. 30 mm kinger than user measurement) Remember to include the cushion height. (min. 30 mm kinger than user measurement) Remember to include the cushion height. (min. 30 mm kinger than user measurement) Remember to include the cushion height. (min. 30 mm kinger than user measurement) Remember to include the cushion height. (min. 30 mm kinger than user measurement) Remember to include the cushion height. (min. 30 mm kinger than user measurement) Remember to including cushion, to be no more than 10 - 20 mm below the lower shoulder blade. (From thack of seat tube to upper edge of backress upholstery. Note: The user's adily to suppit that as major influence on the back height and it can therefore differ considerably More the user's angle 90' to the days are >40° and positive angles are >50°. Setting of the chair above is: SD 400 mm and 24" wheal Fronthack overall height: 800 mm For 0° camber: SW + 200 mm thac overall height: 90 mm For 0° camber:	The following method is	Please follow this measuring method: recommended on the basis of extensive practical experience. Deviations are possible in individual instances
a) For the user: (approx. 1) - 20 mm altogeneric (approx. 2) - 20 mm altogeneric (approx. 2	Seat width (SW):	
 a) On the wheekchair: From outside frame tube to outside frame tube. b) For the user: When sitting upright: leave space for 2 - 3 fingers between front edge of the seat upholetery and back of knee (approx. 30 - 60 mm). Care must be taken with adj. upholstery. c) On the wheekchair: From back tube to front of seat upholetery. c) On the wheekchair: From back of knee to bottom of shoe sole. c) On the wheekchair: From back of knee to bottom of shoe sole. c) On the wheekchair: From back of seat tube to the ground. c) On the wheekchair: From back of seat tube to the ground. c) On the wheekchair: From back of seat tube to the ground. c) On the wheekchair: From back of seat tube to the ground. c) On the wheekchair: From back of seat tube to upper edge of backrest upholstery. Note: Max. seat height difference rear to front is 130 mm Back height: B) On the wheekchair: From back of seat tube to upper edge of backrest upholstery. Note: The user's adity of the user adig to a upper take angle influence on the back height and it can therefore differ considerably Back height: Big of the user's adity of the user's adity of upper edge of adakrest upholstery. Note: The user's adity of upper has a major influence on the back height and it can therefore differ considerably Back angle: Important: The back height depends on the degree of disability. O' is the adig bot to the ground. Negative angles are -30° and positive angles are >30°. Checklar above is: SD 400 mm and 24" wheel Forchall with with: 24' rear wheel A source is: SD 400 mm and 24" wheel For 4' camber: SW + 220 mm Kak overall height: 900 mm For 4' camber: SW + 220 mm Kak overall height: 970 mm For 4' camber: SW + 220 mm Keights: Without rear wheels: approx. 300 mm Without rea	a) For the user:	
Set adapti (S): a) For the user: (approx. 30 - 60 mm). Care must be taken with adj. upholstery. (approx. 30 - 60 mm). Care must be taken with adj. upholstery. (approx. 30 - 60 mm). Care must be taken with adj. upholstery. (approx. 30 - 60 mm). Care must be taken with adj. upholstery. (approx. 30 - 60 mm). Care must be taken with adj. upholstery. (approx. 30 - 60 mm). Care must be taken with adj. upholstery. (approx. 30 - 60 mm). Care must be taken with adj. upholstery. (approx. 30 - 60 mm). Care must be taken with adj. upholstery. (approx. 30 - 60 mm). Care must be taken with adj. upholstery. (approx. 30 - 60 mm). Care must be taken with adj. upholstery. (br of the user. (cm). 30 mm longer than user measurement). Remember to include the cushion height. Rear seat height: () On the wheelchair: () Form back of seat tube to the ground. Note: Max. seat height difference rear to front is 130 mm. Stack height: () On the wheelchair: ()		
a) For the user: When stiling uright: leave space for 2 - 3 fingers between front of go of the seat upploatery and back of knee (approx. 30 - 60 mm). Care must be taken with adj. upholstery. i) On the wheekchair: From back tube to front of seat upholstery. i Fort seat height: From back tube to bottom of shoe sole. i) On the wheekchair: From back of knee to bottom of shoe sole. i) On the wheekchair: From back of seat tube to the ground. (min. 30 mm longer than user measurement) Remember to include the cushion height. Rear seat height: i) On the wheekchair: From back of seat tube to the ground. Note: Max. seat height difference rear to front is 130 mm Back height: i) On the wheekchair: From back of seat tube to upper edge of backreat upholstery. Note: The user's adity to stuppit the as major influence on the back of seat tube to upper edge of backreat upholstery. Note: The user's adity to stuppit the as major influence on the back height and it can therefore differ considerably Note: The user's adity or ground. Negative angles are -30° and positive angles are >80°. Setting of the case is: SD 400 mm and 24" wheel Forchical Data Overview: Descal dimensions: As overall width with: 24" rear wheel diver with 20 mm days overall height: 970 mm For 4° camber: SW + 220 mm Keights: Without rear wheels: approx. 300 mm Without rear wheels: approx. 300 mm Without rear wheels: approx. 200 mm	b) On the wheelchair:	From outside frame tube to outside frame tube.
 front acque of the seat upholstery and back of knee (approx 30 - 60 mm). Care must be taken with adj. upholstery. i) On the wheelchair: From back of knees to bottom of shoe sole. From back of seat tube to the ground. (min. 30 mm longer than user measurement) Remember to include the cushion height. Rear seat height: 9) On the wheelchair: From the seat, including cushion, to be no more than 10 - 20 mm below the lower shoulder blade. From back of seat tube to upget edge of backrest upholstery. Note: Max. seat height difference rear to front is 130 mm Back height: 9) On the wheelchair: From the seat, including cushion, to be no more than 10 - 20 mm below the lower shoulder blade. From back of seat tube to uppet edge of backrest upholstery. Note: The user's addity to sit upight has a major influence on the back height and it can therefore differ considerably Back angle: Important: The back height depends on the degree of disability. 0° is the angle 90° to the ground. Negative angles are <90° and positive angles are >90°. Setting of the chair above Is: SD 400 mm and 24" wheel Forthical Data Overview: Doerall width with: 24" rear wheel data overall height: 800 mm For 2° camber: SW + 200 mm data overall height: 970 mm For 2° camber: SW + 200 mm Keights: Min methels: approx. 300 mm With car wheels: approx. 200 mm 	Seat depth (SD):	
<pre>(approx 30 - 60 mm). Care must be taken with adj. upholstery. From back tube to front of seat upholstery. From back of knee to bottom of shee sole. From back of knee to bottom of shee sole. From back of shee sole to the ground. Note: Max. seat height difference rear to front is 130 mm. Back height: 9 On the whoelchair: 9 On the seat, including cushion, to be no more than 10 - 20 mm below the lower shoulder blade. From back of seat tube to upper edge of backrest upholstery. Note: The users adling to shu myth thas a major influence on the back height and it can therefore differ considerably Minour value angles 30 to the ground. Negative angles are <90° and positive angles are sole. Forthical Data Overview: Devention the seat were the work in the seat sole of the chair above is: SD 400 mm and 24° wheel Forthical Intensions: 46x overall height: 800 mm. For 4° camber: 970 mm. 970 comber: 970 mm. 970 mm. 9</pre>	a) For the user:	
a) On the wheekchair: From back tube to front of seat upholstery. Prof the user: When sitting with 90° kneeangle: From back of knee to bottom of shee sole. From front of seat tube to the ground. (min. 300 mm longer than user measurement) Remember to include the cushion height. Remember to include the cushion height. Tom back of seat tube to the ground. Note: Max. seat height difference rear to front is 130 mm Back height: Prom back of seat tube to upper edge of backrest upholstery. Note: The user: 10 on the wheekchair: From back of seat tube to upper edge of backrest upholstery. Note: The user: 10 on the wheekchair: From back of seat tube to upper edge of backrest upholstery. Note: The user: 10 on the wheekchair: From back of seat tube to upper edge of backrest upholstery. Note: The user: 10 on the wheekchair: From back of seat tube to upper edge of backrest upholstery. Note: The user: 10 on the wheekchair: From back of seat tube to upper edge of backrest upholstery. Note: The user adding uportant: The back height depends on the degree of disability. 0' is the angle 90' to the ground. Seath addit can therefore differe addit addit to at uporta		o i i j
a) For the user: When sitting with 90° kneeangle: From back of knee to bottom of shoe sole. b) On the wheekchair: From front of seat tube to the ground. Remember to include the cushion height. Rote: Max seat height difference rear to front is 130 mm Back height: b) On the wheekchair: From back of seat tube to upper edge of backreat upholstery. Note: The user's additive to ity upper edge of backreat upholstery. Note: The user's additive to ity upper edge of backreat upholstery. Note: The user's additive to ity upper edge of backreat upholstery. Note: The user's additive to ity upper edge of backreat upholstery. Note: The user's additive to ity upper edge of backreat upholstery. Note: The user's additive to ity upper edge of backreat upholstery. Note: The user's additive to ity upper edge of backreat upholstery. Note: The user's additive to ity upper edge of backreat upholstery. Note: The user's additive to ity upper edge of backreat upholstery. Note: The user's additive to ity upper edge of backreat upholstery. Note: The user's additive to ity upper edge of backreat upholstery. Note: The user's additive to ity upper edge of backreat upholstery. Note: The user's additive to ity upper edge of backreat upholstery. Note: The user's additive to ity edge additive to ity	b) On the wheelchair:	
a) For the user: When sitting with 90° kneeangle: From back of knee to bottom of shoe sole. b) On the wheekchair: From front of seat tube to the ground. Remember to include the cushion height. Rote: Max seat height difference rear to front is 130 mm Back height: b) On the wheekchair: From back of seat tube to upper edge of backreat upholstery. Note: The user's additive to ity upper edge of backreat upholstery. Note: The user's additive to ity upper edge of backreat upholstery. Note: The user's additive to ity upper edge of backreat upholstery. Note: The user's additive to ity upper edge of backreat upholstery. Note: The user's additive to ity upper edge of backreat upholstery. Note: The user's additive to ity upper edge of backreat upholstery. Note: The user's additive to ity upper edge of backreat upholstery. Note: The user's additive to ity upper edge of backreat upholstery. Note: The user's additive to ity upper edge of backreat upholstery. Note: The user's additive to ity upper edge of backreat upholstery. Note: The user's additive to ity upper edge of backreat upholstery. Note: The user's additive to ity upper edge of backreat upholstery. Note: The user's additive to ity upper edge of backreat upholstery. Note: The user's additive to ity edge additive to ity	Front seat height:	
a) On the wheekhair: From ford of seat tube to the ground. (min. 30 mm longer than user measurement) Remember to include the cushion height. Rear seat height: Porn back of seat tube to the ground. Note: From back of seat tube to the ground. Note: 3ack height: Prom the seat, including cushion, to be no more than 10 - 20 mm below the lower shoulder blade. From back of seat tube to upper edge of backrest upholescone on the back height and it can therefore differ considerably 3ack angle: Important: The back height depends on the degree of disability. 0° is the angle 90° to the ground. Negative angles are <90° and positive angles are >90°. Stack angle: Important: The back height depends on the degree of disability. 0° is the angle 90° to the ground. Negative angles are <90° and positive angles are >90°. Fechnical Data Overview: Ether and the time is an any on the degree of the degree is : SD 400 mm and 24" wheel For the scan bergin: Overall dimensions:: Averall width with: 24" rear wheel SW + 220 mm For 4" camber: Wata voeral height: 800 mm dax overall height: 900 mm dax overall height: 900 mm for 4" camber: SW + 220 mm For 4" camber: Without rear wheels: approx. 300 mm approx. 31 kg	a) For the user:	When sitting with 90° kneeangle:
(min. 30 mm longer than user measurement) Remember to include the cushion height. Rear seat height: 1) On the wheelchair: b) On the wheelchair the		
Remember to include the cushion height. Port the user: Prom back of seat tube to upper edge of backreat upholstery. Net: Max: seat height difference rear to fifter considerably Back height: Miniputation of the upper edge of the difference rear to fifter considerably Back height and it can therefore differ considerably Back height and it can therefore differ considerably <t< td=""><td>b) On the wheelchair:</td><td>-</td></t<>	b) On the wheelchair:	-
ab On the wheekchair: From back of seart tube to the ground. Mote: Max. seat height difference rear to front is 130 mm Back height: b) On the wheekchair: From back of seart tube to upper edge of backrest upholstery. Note: The user's adility to sit upright has a major influence on the back height and it can therefore differ considerably Back angle: Important: The back height depends on the degree of disability. 0' is the angle 90' to the ground. Negative angles are <90' and positive angles are >90'. Frenhical Data Overview: Frechnical Data Overview: Deverall dimensions: Action verall height: 800 mm For 0' camber: Sub For 2' camber: Sub For 2' camber: With rear wheels: Action verall length: 970 mm For 2' camber: Sub 220 mm For 4' camber: Sub 220 mm F		· · · · · · · · · · · · · · · · · · ·
Note: Max. seat height difference rear to front is 130 mm Back height: Pror the user: From the seat, including cushion, to be no more than 10 - 20 mm below the lower shoulder blade. Pror the user: Prom back of seat tube to upper edge of backrest upholstery. Note: The user's adility to sit upright has a major influence on the back height and it can therefore differ considerably Back angle: Important: The back height depends on the degree of disability. 0° is the angle 90° to the ground. Negative angles are <90°.	Rear seat height:	
Back height: 1) On the wheekchair: From back of seat tube to upper edge of backrest upholstery. Note: The user? Stack angle: Important: The back height depends on the degree of disability. 0' is the angle 90° to the ground. Negative angles are <90° and positive angles are <90°.	b) On the wheelchair:	-
a) For the user: b) On the wheekchair: From based, of seat tube to upper edge of backrest upholstery. Note: The user's addity to situ pright has a major influence on the back height and it can therefore differ considerably Back angle: Important: The back height depends on the degree of disability. 0° is the angle 90° to the ground. Negative angles are <90° and positive angles are >90°. Fetchnical Data Overview: Deterning of the chair above is: SD 400 mm and 24" wheel Fechnical Data Overview: Deterning of the chair above is: SD 400 mm and 24" wheel Max overall height: 800 mm For 0° camber: SW + 200 mm Kas overall height: 800 mm For 2° camber: SW + 280 mm For 4° camber: SW +		Note: Max. seat height difference rear to front is 130 mm
(a) On the wheekhair: From back of seat tube to upper edge of backrest upholstery. Note: The user's adility to sit upright has a major influence on the back height and it can therefore differ considerably Back angle: Important: The back height depends on the degree of disability. (b) is the angle 90° to the ground. Negative angles are <90° and positive angles are >90°. (c) is the angle 90° to the ground. Negative angles are <90° and positive angles are >90°. (c) is the angle 90° to the ground. Negative angles are <90° and positive angles are >90°. (c) is the angle 90° to the ground. Negative angles are <90° and positive angles are >90°. (c) is the angle 90° to the ground. Negative angles are <90° and positive angles are >90°. (c) is the angle 90° to the ground. Negative angles are <90° and positive angles are >90°. (c) is the angle 90° to the ground. Negative angles are <90° and positive angles are >90°. (c) is the angle 90° to the ground. Negative angles are <90° and positive angles are >90°. (c) is the angle 90° to the ground. Negative angles are <90° and positive angles are >90°. (c) is the angle 90° to the ground. Negative angles are <90° and positive angles are >90°. (c) is the angle 90° to the ground. Negative angles are <90° and positive angles are <90°.	Back height:	
Note: The user's adiity to sit upright has a major influence on the back height and it can therefore differ considerably Back angle: Important: The back height depends on the degree of disability. 0° is the angle 90° to the ground. Negative angles are <90° and positive angles are <90°.	a) For the user:	
back height and it can therefore differ considerably Back angle: Important: The back height depends on the degree of disability. 0° is the angle 90° to the ground. Negative angles are <90° and positive angles are >90°. Important: The back height depends on the degree of disability. 0° is the angle 90° to the ground. Negative angles are <90° and positive angles are >90°. Important: The back height depends on the degree of disability. 0° is the angle 90° to the ground. Negative angles are <90°	b) On the wheelchair:	
0° is the angle 90° to the ground. Negative angles are <90° and positive angles are >90°. 0° is the angle 90° to the ground. Negative angles are <90° and positive angles are >90°. 0° is the discrete structure structur		
Image: system weight: w	Back angle:	0° is the angle 90° to the ground. Negative angles are <90°
Image: system weight: w		
Setting of the chair above is: SD 400 mm and 24" wheel Cechnical Data Overview: Overall dimensions: Overall width with: 24" rear wheel Max overall height: 800 mm For 0° camber: SW + 200 mm Max overall length: 970 mm For 2° camber: SW + 220 mm For 4° camber: SW + 220 mm For 4° camber: SW + 280 mm Weights: Folded Width: Winnum weight: With rear wheels: approx. 300 mm Without rear wheels: approx. 250 mm		
Setting of the chair above is: SD 400 mm and 24" wheel Fechnical Data Overview: Overall dimensions: Overall width with: 24" rear wheel Max overall height: 800 mm For 0° camber: SW + 200 mm Max overall length: 970 mm For 2° camber: SW + 220 mm For 4° camber: SW + 220 mm For 4° camber: SW + 280 mm Weights: Folded Width: With rear wheels: approx. 300 mm Without rear wheels: approx. 250 mm		Silerm
Fechnical Data Overview: Overall dimensions: Overall width with: 24" rear wheel Max overall height: 800 mm For 0° camber: SW + 200 mm Max overall length: 970 mm For 2° camber: SW + 220 mm For 4° camber: SW + 280 mm Veights: Folded Width: With rear wheels: approx. 300 mm approx. 13 kg Without rear wheels: approx. 250 mm		90cm
Overall dimensions:Overall width with:24" rear wheelMax overall height:800 mmFor 0° camber:SW + 200 mmMax overall length:970 mmFor 2° camber:SW + 220 mmFor 4° camber:SW + 280 mmWeights:Folded Width:Winimum weight:With rear wheels:approx. 300 mmapprox. 13 kgWithout rear wheels:approx. 250 mm		Setting of the chair above is: SD 400 mm and 24" wheel
Overall dimensions:Overall width with:24" rear wheelMax overall height:800 mmFor 0° camber:SW + 200 mmMax overall length:970 mmFor 2° camber:SW + 220 mmFor 4° camber:SW + 280 mmWeights:Folded Width:Winimum weight:With rear wheels:approx. 300 mmapprox. 13 kgWithout rear wheels:approx. 250 mm	Fechnical Data Over	view.
Max overall height:800 mmFor 0° camber:SW + 200 mmMax overall length:970 mmFor 2° camber:SW + 220 mmFor 4° camber:SW + 280 mmVeights:Minimum weight:With rear wheels:approx. 13 kgWithout rear wheels:approx. 250 mm		
Max overall length:970 mmFor 2° camber:SW + 220 mmFor 4° camber:SW + 280 mmWeights:Folded Width:Winimum weight:With rear wheels:approx. 300 mmapprox. 13 kgWithout rear wheels:approx. 250 mm		
For 4° camber:SW + 280 mmWeights:Folded Width:Minimum weight:With rear wheels:approx. 300 mmapprox. 13 kgWithout rear wheels:approx. 250 mm	Ũ	
Winimum weight:With rear wheels:approx. 300 mmapprox. 13 kgWithout rear wheels:approx. 250 mm	3 0	
Winimum weight:With rear wheels:approx. 300 mmapprox. 13 kgWithout rear wheels:approx. 250 mm	Veiahts:	Folded Width:
approx. 13 kg Without rear wheels: approx. 250 mm	Minimum weight:	
Possible seat height settings. IMPORTANT: measured without seat cushion!		
	Possible seat beight se	tings IMPORTANT: measured without seat cushion!


Quickie E	asy	200									
		tandard		cost option	🗆 = Cost op	tion				Price in €	
	SE	AT UPH	IOLSTERYS	AND CUS	HIONS						
Seat Slings:											
ESY020001	٠	Seat slin	g with one utili	ty bag							
ESY020004	0	Without	seat sling								
Seat cushio	n bla	ck cover:									
Foam compo	site:	(medium s	soft)	Thickness:	ESY020008	□ 30 mm		ESY020009	□ 50 mr	n	
					•						
JAY Cushio	ns - fe	or comple	ete product ra	nge see Jay o	order forms:						
JAY020002		Jay Basi	с								
JA Y020003		Jay Soft	Combi P								
JAY020001		Jay Easy	/ Visco Curved	Cushion							
Seat access	ories										
ESY020016		Positioni	ng belt with loc	:k							
	R/	CKRES	т								
	Ba	ck Heigth	Range: Cho	ose back heig	pht factory sett	ing (mm).					
	2	75 - 300	300 - 350	350 - 400	400 - 450	450 - 475	1				
			O 300	O 350	O 400	O 450					
	0	275	O 325	O 375	O 425	O 475					
	0	300	O 350	O 400	O 450						
	Hei	ght adjust	ments are pos	sible in the rai	nge: 275-300 ı	mm; 300-350 i	mm; 350-	-400 mm, 400-4	50 mm ar	nd 450-475 mm.	
ESY030031	0		: 90° (non angl								
ESY030112		0	djustable Back	 choose facto 	ory setting (1)		(only	with desk armrest 8	alu sidegua	ard)	
ESY030524		80°									
ESY030525		85°									
ESY030053		90°									
ESY030054		95° 100°									
ESY030055 ESY030056		100 105°					(not in	combination with a	losk sidogua	and	
ESY030011			g back; -3° to +	20° with das	sorina	(Only with		est - BH from 30 cm	-		
201000011	_	Lumbar	-	20 With gas s	spring	(only mar	abort armit		i, not marr		
ESY030012		5° frontw							(from BH 3	50)	
ESY030013		5° backw	vards						(from BH 3	50)	
								E (0		F an an an 111 - 11	
• /		gle 100°-10 scalamob	05° not in comb il frame	unation with C	OG 25 mm and	n one arm drive	e; not witl	7 - 16		For more information www.SunriseMedical.e	
										© Sunrise Medical 20	



Publication: Choose only one golon Publication: Publicat		• = Standard \bigcirc = No cost option \square = Cost option	Price in €
EXTOUCE OF INTEGRATING STOLES STOLES (Construction of the construction of the construc	Pushhandles: (
EXTRACT: Development of the set o	ESY030014	D Integral Pushhandles long	
EP03027 Feld-Down Fushhandles (0x) (vm bask hapt 35 nn or wire own bask (sam 24 and may and application) EP03020 Autofolding stabilizer bar (0x wire av 32 start 32; 64 an/ next) ad 0. Vnt 30 and 0. EP030201 Autofolding stabilizer bar (0x wire av 32 start 32; 64 an/ next) ad 0. Vnt 30 and 0. EP030202 Intelligent adjustable pushhandles (0x wire headware Livracove 2 & E/V02022) Feld-Text (0x wire headware Livracove 2 & E/V02022) Gen20017 Colour, binding tape: Black Oronge Silver Red Blace Gen20017 Colour, binding tape: Black Oronge Silver Red Blace Gen20017 Colour, binding tape: Black Oronge Silver Red Blace Jav120017 Silver	ESY030015 (D Integral Pushhandles short (until June 30th 2020) (not in combination with drumbrake; R20)	
CST002001 Height adjustable pushhandles Provide adjustable pushhandles Provide adjustable Provide adju	ESY030016 (O Omit Pushhandles (Only from back height 35 cm, not with drum brake / stabilizer bar /height adj push handles/ R20)	
EVENUE Audio duling stabilizer bar (Mor with and 2): 64 and 72: 64 and	ESY030017	□ Fold-Down Pushhandles (Only from back height 35 cm, not with drum brake / stabilizer bar /height adj push handles)	
EXENUATE: (Nor with height adjustable pushhandles		5 , 1	
Head rest			
ST03022 medum (Orly with height adjustable) ST03023 large (Orly with height adjustable) SExtrest upholistry ST03023 EXO Bracknest sling, synthetic fibre, padded, adjustable, 1 accessory bag, black (EXO Evo version) Column, binding tape: Black Orange Sliver Red Blue ST03023 EXO PRO Backr. sling, apdded, adj, breatable spacer fabric, accessory bag, black (EXO Evo version) Column, thinding tape: Black Orange Sliver Red Blue ST030300 Without backrest upholstery Black Orange Sliver Red Blue St044 Theracit: JAV030017 Short 420 mm JAV030017 Medium - 340 mm JAV030028 Tall - 500 mm Jay 3 Back - Mid Contour (BC) JAV030017 Medium - 340 mm JAV030028 Tall - 500 mm JAV030022 Tall - 500 mm Mid Theracic: JAV030013 Short - 420 mm JAV030011 Medium - 340 mm JAV030028 Tall - 500 mm Jay 3 Back - Mid Contour (MC) JAV030020 Medium - 460 mm JAV030028 Tall - 500 mm JAV030027 Tall - 500 mm Mid Theracic: JAV030048 Short - 530 mm JAV030048 Medium - 400 mm JAV030028 Tall - 500 mm JAV030047 Tall - 300 mm Mide Theracic: <td>ESY030021</td> <td>□ JAY Hardware height adjustable pushhandles (Not with headrest EAY030022 & EAY030023)</td> <td></td>	ESY030021	□ JAY Hardware height adjustable pushhandles (Not with headrest EAY030022 & EAY030023)	
ESY3022 Iarge (Ooly with height out, publicative) ESY02316 Colour, binding tape: Black ESY03216 Colour, binding tape: Black Orange Silver Red O Blue ESY03217 EXOP BACKest siling, addktd. adjustable, 1 accessory bag, black (EXO Evo version) Colour, binding tape: Black Orange Silver Red O Blue ESY03207 EXOP BACKest siling, addktd. adjustable adjustable product range see Jay order forms JAY BACK. Splits ACCESSORIES - for complete product range see Jay order forms Jay 3 Back. Shallow Contour (GC) Mid Thoracic: Invision Medium -340 mm JAY03002 Tall -610 mm Shoulder Height: JAY030015 Short -530 mm JAY03002 Medium -620 mm JAY03002 Tall -610 mm Jay 3 Back. Mid Contour (MC) Mid Thoracic: Invision Short -420 mm JAY03002 Medium -340 mm JAY03002 Tall -610 mm Jay 3 Back. Mid Deep Contour (MDC) Invision Medium -340 mm JAY03004 Tall -380 mm Jay03004 Tall -380 mm Jupper Thoracic: Invision Midder Height: JAY03004 Medium -570 mm JAY03004 Tall -610 mm JAY 3 Back. Mid Deep Contour (MDC) Midd Thoracic: Invision Midder Height: JAY03004 Medium -360 mm Jupper Thoracic: </td <td>Head rest</td> <td></td> <td></td>	Head rest		
Backrest upholstry Image: Structure of the st	ESY030022	medium (Only with height adj. push handles)	
STW03010 EXD Backrest sling, symhetic fibre, padded, adjustable, 1 accessory bag, black (EXD Evo version) Colour, binding tage: Black Orange O Silver O Red O Blue STW03017 EXO PRO Backr. sling, padded, adj, breathable spacer fabric, accessory bag, black (EXO Evo version) Colour, binding tage: Black O Orange O Silver O Red O Blue STW03017 EXO PRO Backr. sling, padded, adj, breathable spacer fabric, accessory bag, black (EXO Evo version) Colour, binding tage: Black O Orange O Silver O Red O Blue STW03000 Urithout backrest uphotetry Silver O Red O Blue JAY BACKS plus ACCESSORIES - for complete product range see Jay order forms Jay3 Back - Mid Contour (SC) May Thoracic: JAY030012 Short - 420 mm JAY03002 Tail - 500 mm Shoulder Height: JAY030013 Short - 420 mm JAY03002 Tail - 500 mm Shoulder Height: JAY030015 Short - 530 mm JAY03002 Medium - 570 mm JAY03002 Tail - 610 mm JAY J Back - Mid Deep Contour (MDC) JAY030047 Medium - 340 mm JAY030047 Tail - 500 mm JAY030047 Tail - 500 mm JAY J Sack - Mid Deep Contour (MDC) (Extra Deep, 180 mm Contour Depth) JAY030047 Tail - 500 mm JAY030047 Tail - 500 mm JAY J Sack - Mid Deep Contour (MDC) (Extra Deep, 180 mm Contour Depth) JAY030047 Tail - 500 mm JAY030047 Tail - 500 mm Jay3 Back - Mid Deep Contour (MDC) (Extra Deep, 180 mm Contour Depth)<	ESY030023	□ large (Only with height adj. push handles)	
STW03010 EXD Backrest sling, symhetic fibre, padded, adjustable, 1 accessory bag, black (EXD Evo version) Colour, binding tage: Black Orange O Silver O Red O Blue STW03017 EXO PRO Backr. sling, padded, adj, breathable spacer fabric, accessory bag, black (EXO Evo version) Colour, binding tage: Black O Orange O Silver O Red O Blue STW03017 EXO PRO Backr. sling, padded, adj, breathable spacer fabric, accessory bag, black (EXO Evo version) Colour, binding tage: Black O Orange O Silver O Red O Blue STW03000 Urithout backrest uphotetry Silver O Red O Blue JAY BACKS plus ACCESSORIES - for complete product range see Jay order forms Jay3 Back - Mid Contour (SC) May Thoracic: JAY030012 Short - 420 mm JAY03002 Tail - 500 mm Shoulder Height: JAY030013 Short - 420 mm JAY03002 Tail - 500 mm Shoulder Height: JAY030015 Short - 530 mm JAY03002 Medium - 570 mm JAY03002 Tail - 610 mm JAY J Back - Mid Deep Contour (MDC) JAY030047 Medium - 340 mm JAY030047 Tail - 500 mm JAY030047 Tail - 500 mm JAY J Sack - Mid Deep Contour (MDC) (Extra Deep, 180 mm Contour Depth) JAY030047 Tail - 500 mm JAY030047 Tail - 500 mm JAY J Sack - Mid Deep Contour (MDC) (Extra Deep, 180 mm Contour Depth) JAY030047 Tail - 500 mm JAY030047 Tail - 500 mm Jay3 Back - Mid Deep Contour (MDC) (Extra Deep, 180 mm Contour Depth)<	Backrest unhol	sterv	
Colour, binding tage: Black O grange Silver Ned Red Silver EX0 PRO Backr. sling, padded, edj, breathable spacer fabric, accessory bag, black (EXO Evo version) Colour, binding tage: Silver Red Silver Strossor Without backreat upholatery Silver Red Silver Red Silver JAY BACKS plus ACCESSORIES - for complete product range see Jay order forms Jays Jays Silver JAY000015 Silver Silver JAY000005 Tail - 380 mm Upper Thoracic: JAY000015 Short - 520 mm JAY000017 Medium - 340 mm JAY000005 Tail - 500 mm Jays Back - Mid Contour (MC) JAY000015 Short - 520 mm JAY000001 Tail - 380 mm JAY000001 Jays Back - Mid Deep Contour (MDC) JAY0000015 Short - 520 mm JAY000001 Tail - 380 mm JAY000001 Jays Back - Mid Deep Contour (MDC) JAY000001 Silver JAY000001 Tail - 380 mm JAY000001 Silver JAY000001 Tail - 380 mm Jays Back - Mid Deep Contour (MDC) JAY000002 Tail - 500 mm JAY000001 <td></td> <td></td> <td></td>			
ST100077 EXD PRO Backr. sing, padded, adj, breathable spacer fabric, accessory bag, black (EXO Evo version) Colour, binding tape:			
SPY 99900 JAY BACKS plus ACCESSORIES - for complete product range see Jay order forms Jay Back - Shallow Contour (SC) Jay Back - Shallow Contour (SC) Upper Thoracic:	ESY030317		
JAY BACKS plus ACCESSORIES - for complete product range see Jay order forms Jay 3 Back - Shallow Contour (SC) Mid Thoraclo: JAY030012 Short - 420 mm JAY030019 Medium - 340 mm JAY030025 Tall - 500 mm Jay 3 Back - Mid Contour (MC) JAY030015 Short - 530 mm JAY030027 Medium - 340 mm JAY030018 Tall - 500 mm Jay 3 Back - Mid Contour (MC) JAY030017 Medium - 480 mm JAY030018 Tall - 500 mm JAY030028 Tall - 610 mm Jay 3 Back - Mid Contour (MC) JAY030028 Tall - 610 mm JAY030028 Tall - 610 mm JAY030028 Tall - 610 mm Jay 3 Back - Mid Deep Contour (MDC) JAY030028 Medium - 420 mm JAY030028 Tall - 610 mm JAY030028 Tall - 500 mm JAY 3 Back - Mid Deep Contour (MDC) JAY030049 Short - 30 cm JAY030047 Medium - 340 mm JAY030048 Tall - 610 mm JAY 3 Back - Mid Deep Contour (MDC) (Extra Deep, 180 mm Contour Depth) JAY030048 Tall - 610 mm JAY030049 Tall - 380 mm Jay 3 Back - Mid Deep Contour (MDC) (Extra Deep, 180 mm Contour Depth) JAY030049 Tall - 380 mm JAY030049 Tall - 380 mm Jay 3 Back - Mid Deep Contour (DC) JAY030027 Tall - 500 mm JAY030027 Tall - 500 mm JAY030027 Tall - 500 mm Shoulder Height JAY030017 Short - 420 mm JAY030024 Medium - 450 mm JAY030027		Colour, binding tape: ● Black O Orange O Silver O Red O Blue	
Jay 3 Back - Shallow Contour (SC)	ESY030300	O Without backrest upholstery	
Jay 3 Back - Shallow Contour (SC)			
Wid Thoracic: JAY030012 Short - 420 mm JAY030019 Medium - 340 mm JAY030025 Tail - 500 mm Upper Thoracic: JAY030015 Short - 530 mm JAY030019 Medium - 460 mm JAY030025 Tail - 500 mm Jay 3 Back - Mid Contour (MC)		JAY BACKS plus ACCESSORIES - for complete product range see Jay order forms	
Ubpet Thoracic: JAY030012 Short - 520 mm JAY030027 Tail - 610 mm Jay 3 Back - Mid Contour (MC) JAY030027 Tail - 610 mm JAY030027 Tail - 610 mm Jay 3 Back - Mid Contour (MC) JAY030015 Shoulder Height: JAY030015 Shoulder Height: JAY030016 Shoulder Height: JAY030045 Shoulder Height: JAY030047 Medium - 460 mm JAY030046 Tail - 500 mm JAY030047 JAY030047 Medium - 460 mm JAY030047 Tail - 610 mm JAY030047 JAY03004	Jay <u>3 Bac</u> k - Sh	allow Contour (SC)	
Shoulder Height: JAY030015 Short - 530 mm JAY030022 Tall - 610 mm Jay 3 Back - Mid Contour (MC) JAY030011 Medium - 340 mm JAY030018 Tall - 380 mm Upper Thoracic: JAY030015 Short - 420 mm JAY030020 Medium - 460 mm JAY030022 Tall - 610 mm JAY J3 Back - Mid Deep Contour (MDC) JAY030025 Medium - 570 mm JAY030024 Tall - 800 mm JJAY J3 Back - Mid Deep Contour (MDC) JAY030045 Short - 530 mm JAY030042 Medium - 340 mm JAY030047 Tall - 800 mm JJAY J3 Back - Mid Deep Contour (MDC) (Extra Deep, 180 mm Contour Depth) Medium - 460 mm JAY030047 Tall - 500 mm Mid Thoracic: JAY030045 Short - 420 mm JAY030050 Medium - 460 mm JAY030047 Tall - 800 mm JJAY J3 Back - Mid Deep Contour (MDC) (Extra Deep, 180 mm Contour Depth) Medium - 460 mm JAY0300307 Tall - 610 mm JJAY330014 Short - 420 mm JAY030021 Medium - 460 mm JAY0300307 Tall - 500 mm JJAY330014 Short - 420 mm JAY030021 Medium - 460 mm JAY0300307 Tall - 610 mm <	Mid Thoracic:		
Jay 38 Back - Mid Contour (MC) JAY030011 Medium - 340 mm JAY030018 Tail - 380 mm Upper Thoracic: JAY030013 Short - 420 mm JAY030020 Medium - 360 mm JAY030028 Tail - 300 mm JAY 38 Back - Mid Deep Contour (MDC) JAY030023 Medium - 570 mm JAY030024 Tail - 500 mm JAY 38 Back - Mid Deep Contour (MDC) JAY030040 Short - 30 cm JAY030042 Medium - 340 mm JAY030047 Tail - 500 mm JAY 38 Back - Mid Deep Contour (MDC) (Extra Deep, 180 mm Contour Depth) JAY030047 Medium - 570 mm JAY030047 Tail - 500 mm JAY 38 Back - Mid Deep Contour (MDC) (Extra Deep, 180 mm Contour Depth) JAY030047 Medium - 460 mm JAY030047 Tail - 500 mm JAY 38 Back - Mid Deep Contour (DC) JAY030050 Medium - 460 mm JAY030057 Tail - 500 mm JAY030057 Tail - 380 mm JAY030057 Tail - 500 mm JAY030057 <	Upper Thoracic:		
Wid Thoracic:	Shoulder Height	□ JAY030015 Short - 530 mm □ JAY030022 Medium - 570 mm □ JAY030028 Tall - 610 mm	
Wid Thoracic:	Jay 3 Back - Mi	d Contour (MC)	
Upper Thoracic: JAV030013 Shotl 420 mm JAV030022 Medium - 460 mm JAV030027 Tall - 500 mm Shoulder Height: JAV030016 Shot + 530 mm JAV030023 Medium - 570 mm JAV030027 Tall - 610 mm JAV J3 Back + Mid Deep Contour (MDC) JAV030040 Shoulder Height: JAV030040 Shot + 220 mm JAV030042 Medium - 340 mm JAV030047 Tall - 610 mm Upper Thoracic: JAV030043 Shot + 220 mm JAV030047 Tall - 610 mm JAV030048 Tall - 610 mm Shoulder Height: JAV030043 Shot + 220 mm JAV030047 Medium - 460 mm JAV030049 Tall - 610 mm JAY J3 Back - Mid Deep Contour (MDC) Extra Deep, 180 mm Contour Depth) Midium - 460 mm JAV030049 Tall - 500 mm JAY 3 Back - Deep Contour (DC) JAV030004 Medium - 460 mm JAV0300027 Tall - 610 mm Jay 3 Back Headrests JAV030014 Shot - 420 mm JAV030024 Medium - 460 mm JAV030027 Jay 3 Back Headrests JAV030014 Shot - 420 mm JAV030024 Medium - 400 mm JAV030030 Tall - 610 mm <td>-</td> <td></td> <td></td>	-		
Shoulder Height:			
JAY J3 Back - Mid Deep Contour (MDC) Mid Thoradic: JAY030040 Short - 30 cm JAY030044 Short - 420 mm JAY030042 Medium - 340 mm JAY030045 Tall - 360 mm JAY030045 Tall - 500 mm JAY030045 Tall - 610 mm JAY030047 Medium - 570 mm JAY030049 Tall - 610 mm JAY030049 Tall - 610 mm JAY030049 Tall - 610 mm JAY030049 Tall - 380 mm Jay 3 Back - Mid Deep Contour (MDC) (Extra Deep, 180 mm Contour Depth) Mid Thoracic: JAY030045 Short - 420 mm JAY030050 Medium - 460 mm JAY030049 Tall - 380 mm Jay 3 Back - Deep Contour (DC) Jay 3 Back - Deep Contour (DC) Jay 3 Back - Joep Contour (DC) Jay 3 Back - Joep Contour (DC) Jay 3 Back - Mid Deep Contour (DC) Jay 3 Back - Mid Short - 420 mm JAY030021 Medium - 460 mm JAY030030 Tall - 500 mm JAY030030 Tall - 500 mm JAY030030 Tall - 610 mm JAY030030 Tall - 610 mm JAY030030 Tall - 610 mm JAY030048 Shoulder Height: JAY030017 Short - 530 mm JAY030024 Medium - 570 mm JAY030030 Tall - 610 mm JAY030030 Tall - 610 mm JAY030048 Shoulder Height: (only with JAY J3 backs) (only with JAY J3 backs) KHT7030416 (only with JAY J3 backs) (Only with 0* 8 1* camber) Height Adjustable - Adult Sty04002 Length 360 mm (only with 0* 8 1* camber) Height Adjustable - Adult Sty04003 Short 250 mm Sty04004 Long 310 mm Fix height Sty04005 Sty04005 Sty04005 Cu Cang 310 mm Sty04007 Fix height Adjustable ammest (Nor possible with single post height Adjustable Sty04005 Cu Cang 310 mm Sty04007 Fix height Adjustable ammest (Nor possible with single post height Adjustable Sty04005 Cu Cang 310 mm Sty04007 Fix height Sty04005 Cu Cang 310 mm Sty04007 Fix height Adjustable ammest (Nor possible with single post height Adjustable Sty04007 Fix height Adjustable Sty04005 Cu Cang 310 mm Sty04007 Fix height Adjustable ammest (Nor possible with single post height) Attract accessories Sty04005 Cu Cang 310 mm Sty040		JAY030016 Short - 530 mm 🔲 JAY030023 Medium - 570 mm 🔲 JAY030029 Tall - 610 mm	
Upper Thoracic: JAY0330045 Short - 420 mm JAY0330042 Medium - 460 mm JAY0330048 Tall - 500 mm Shoulder Height: JAY0330043 Short - 53 cm JAY0330047 Medium - 570 mm JAY0330048 Tall - 610 mm JAY J3 Back - Mid Deep Contour (MDC) (Extra Deep, 180 mm Contour Depth) JAY0330049 Tall - 610 mm JAY0330049 Tall - 380 mm Upper Thoracic: JAY0330017 Short - 420 mm JAY0330021 Medium - 460 mm JAY0330027 Tall - 500 mm Jay 3 Back - Deep Contour (DC) JAY0330014 Short - 420 mm JAY0330021 Medium - 460 mm JAY0330030 Tall - 500 mm Shoulder Height: JAY0330014 Short - 420 mm JAY0330021 Medium - 570 mm JAY0330030 Tall - 610 mm Jay 3 Back Headrests Wr7030415 Mytosa0049 Control with JAY J3 backs] Wr7030416 Whitmyer Headrest, COBRA XTRA, flip back (only with JAY J3 backs] Wr7030415 Single Post Height Adjustable - Adult Single Post Height Adjustable Single Post Height Adjustable Single Post Height Adjustable - Adult Single Post Height Adjustable - Adult Single Pos	ě		
Shoulder Height: JAY030043 Short - 53 cm JAY030047 Medium - 570 mm JAY030048 Tall - 610 mm JAY J3 Back - Mid Deep Contour (MDC) (Extra Deep, 180 mm Contour Depth) JAY030049 Tall - 380 mm JAY J3 Back - Deep Contour (DC) JAY030014 Shout - 420 mm JAY030027 Tall - 500 mm Jay 3 Back - Deep Contour (DC) JAY030014 Shout - 420 mm JAY030021 Medium - 460 mm JAY030027 Tall - 500 mm Jay 3 Back Headrests JAY030017 Short - 530 mm JAY030024 Medium - 570 mm JAY030030 Tall - 610 mm Jay 3 Back Headrests Whitmyer Headrest, COBRA XTRA, flip back (only with JAY J3 backs) WHT030416 Whitmyer Headrest, AXYS, Standard (only with JAY J3 backs) WHT030416 Whitmyer Headrest, AXYS, Standard (only with JAY J3 backs) Single Post Height Adjustable - Adult ESY040001 Length 250 mm (only with 0* & 1* camber) Height-adjustable ESY04002 Length 360 mm (only with 0* & 1* camber) Height-adjustable ESY04003 Short 250 mm Short 250 mm ESY04003 Short 250 mm ESY04003 Short 250 mm (only with 0* & 1* camber) Height without pad	Mid Thoracic:	□ JAY030040 Short - 30 cm □ JAY030044 Medium - 340 mm □ JAY030041 Tall - 380 mm	
JAY 33 Back - Mid Deep Contour (MDC) (Extra Deep, 180 mm Contour Depth) JAY 33 Back - Mid Deep Contour (MDC) (Extra Deep, 180 mm Contour Depth) JAY 33 Back - Add Deep Contour (DC) Upper Thoracic: JAY 33 Back - Deep Contour (DC) Upper Thoracic: JAY 330014 Short - 420 mm JAY030027 Tall - 500 mm Shoulder Height: JAY030017 Short - 530 mm JAY030022 Medium - 460 mm JAY030017 Short - 420 mm JAY030027 Tall - 500 mm JAY030017 Short - 530 mm JAY030024 Medium - 460 mm JAY030027 Tall - 610 mm Jay 3 Back Headrests WHT030415 Whitmyer Headrest, COBRA XTRA, flip back WHT030416 Single Post Height Adjustable - Adult Esy040001 Length 360 mm Single Post Height Adjustable - Adult Esy040003 Short 250 mm Esy04003 Short 250 mm Esy040005 Short 250 mm Esy	Upper Thoracic:	□ JAY030045 Short - 420 mm JAY030042 Medium - 460 mm □ JAY030046 Tall - 500 mm	
Mid Thoracic:	Shoulder Height:	□ JAY030043 Short - 53 cm □ JAY030047 Medium - 570 mm □ JAY030048 Tall - 610 mm	
Mid Thoracic:			
Upper Thoracic:] JAY030050 Medium - 460 mm Jay 3 Back - Deep Contour (DC) Upper Thoracic:] JAY030014 Short - 420 mm] JAY030021 Medium - 460 mm] JAY030027 Tall - 500 mm Shoulder Height:] JAY030017 Short - 530 mm] JAY030024 Medium - 460 mm] JAY030030 Tall - 610 mm Jay 3 Back Headrests	JAY J3 Back - M		
Jay 3 Back - Deep Contour (DC) Upper Thoracic: JAY030014 Short - 420 mm JAY030027 Tall - 500 mm Shoulder Height: JAY030017 Short - 530 mm JAY030024 Medium - 460 mm JAY030003 Tall - 610 mm Shoulder Height: JAY030017 Short - 530 mm JAY030024 Medium - 570 mm JAY030003 Tall - 610 mm Jay 3 Back Headrests	Mid Thoracic:		
Upper Thoracic: JAY030014 Short - 420 mm JAY030021 Medium - 460 mm JAY030027 Tall - 500 mm Shoulder Height: JAY030017 Short - 530 mm JAY030024 Medium - 570 mm JAY030030 Tall - 610 mm Jay 3 Back Headrests JAY030017 Short - 530 mm JAY030024 Medium - 570 mm JAY030030 Tall - 610 mm Jay 3 Back Headrests ////////////////////////////////////	Upper Thoracic:	□ <i>JAY030050</i> Medium - 460 mm	
Upper Thoracic: JAY030014 Short - 420 mm JAY030021 Medium - 460 mm JAY030027 Tall - 500 mm Shoulder Height: JAY030017 Short - 530 mm JAY030024 Medium - 570 mm JAY030030 Tall - 610 mm Jay 3 Back Headrests JAY030017 Short - 530 mm JAY030024 Medium - 570 mm JAY030030 Tall - 610 mm Jay 3 Back Headrests ////////////////////////////////////			
Shoulder Height: JAY030017 Short - 530 mm JAY030024 Medium - 570 mm JAY030030 Tall - 610 mm Jay 3 Back Headrests			
Jay 3 Back Headrests WHT030415 Whitmyer Headrest, COBRA XTRA, flip back (only with JAY J3 backs) WHT030416 Whitmyer Headrest, AXYS, Standard (only with JAY J3 backs) ARMRESTS (choose onyl one option, not in combination with sideguards) Single Post Height Adjustable - Adult (only with JAY J3 backs) Single Post Height Adjustable - Adult (only with 0° & 1° camber) Height-adjustable (only with 0° & 1° camber) Height-adjustable (only with 0° & 1° camber) Height-adjustable (only with 0° & 1° camber) Fix height (only attom of the camber) Fix height (only attom of the camber) Fix height (only with 0° & 1° camber) Fix height (only with 0° & 1° camber) Fix height (only with 0° & 1° camber) ESY040005 Short 250 mm ESY040006 Long 310 mm ESY040007 Fix height adjustable armrest (Not possible with single post height) Armrest accessories ESY040007 Quad release for height adjustable armrest (Not possible with single post height) Armrest accessories ESY040016 Therapy tray SW 380 - 480 mm (Only with armpad)			
WHT030415 Whitmyer Headrest, COBRA XTRA, flip back (only with JAY J3 backs) WHT030416 Whitmyer Headrest, AXYS, Standard (only with JAY J3 backs) ARMRESTS (choose onyl one option, not in combination with sideguards) Single Post Height Adjustable - Adult (choose onyl one option, not in combination with sideguards) ESY040001 Length 250 mm ESY040002 Length 360 mm Desk armrest with long and short pad (only with 0° & 1° camber) Height-adjustable (only with 0° & 1° camber) ESY040003 Short 250 mm ESY040004 Long 310 mm ESY040005 Short 250 mm ESY040006 Long 310 mm ESY040007 Fix height ESY040008 Quad release for height adjustable armrest (Not possible with single post height) Armrest accessories (Only with armpad) ESY040016 Therapy tray SW 380 - 480 mm (Only with armpad) ESY040017 Therapy tray flip up SW 340 - 500 mm (assembled to the right side) (Only with armpad)	Shoulder Height		
WHT030415 Whitmyer Headrest, COBRA XTRA, flip back (only with JAY J3 backs) WHT030416 Whitmyer Headrest, AXYS, Standard (only with JAY J3 backs) ARMRESTS (choose onyl one option, not in combination with sideguards) Single Post Height Adjustable - Adult (choose onyl one option, not in combination with sideguards) ESY040001 Length 250 mm ESY040002 Length 360 mm Desk armrest with long and short pad (only with 0° & 1° camber) Height-adjustable (only with 0° & 1° camber) ESY040003 Short 250 mm ESY040004 Long 310 mm ESY040005 Short 250 mm ESY040006 Long 310 mm ESY040007 Fix height ESY040008 Quad release for height adjustable armrest (Not possible with single post height) Armrest accessories (Only with armpad) ESY040016 Therapy tray SW 380 - 480 mm (Only with armpad) ESY040017 Therapy tray flip up SW 340 - 500 mm (assembled to the right side) (Only with armpad)	Jay 3 Back Hea	drests	
WHT030416 Whitmyer Headrest, AXYS, Standard (only with JAY J3 backs) ARMRESTS (choose onyl one option, not in combination with sideguards) Single Post Height Adjustable - Adult (choose onyl one option, not in combination with sideguards) ESY040001 Length 250 mm ESY040002 Length 360 mm Obesk armrest with long and short pad (only with 0° & 1° camber) Height-adjustable (only with 0° & 1° camber) ESY040003 Short 250 mm ESY040004 Long 310 mm Fix height ESY040007 Fix height, without pad (Not possible with single post height) Armrest accessories (Only with armpad) ESY040016 Therapy tray SW 380 - 480 mm (assembled to the right side) (Only with armpad) ESY040016 Therapy tray flip up SW 340 - 500 mm (assembled to the left side) (Only with armpad)	WHT030415		
□ Single Post Height Adjustable - Adult ESY040001 □ Length 250 mm ESY040002 □ Length 360 mm □ Desk armrest with long and short pad (only with 0° & 1° camber) Height-adjustable ESY040003 □ Short 250 mm ESY040004 □ Long 310 mm Fix height ESY040005 □ Short 250 mm ESY040006 □ Long 310 mm ESY040007 □ Fix height, without pad ESY040008 ○ Quad release for height adjustable armrest (Not possible with single post height) Armrest accessories ESY040016 □ Therapy tray SW 380 - 480 mm ESY040017 □ Therapy tray flip up SW 340 - 500 mm (assembled to the right side) (Only with armpad) ESY040018 □ Therapy tray flip up SW 340 - 500 mm (assembled to the left side)	WHT030416		
□ Single Post Height Adjustable - Adult ESY040001 □ Length 250 mm ESY040002 □ Length 360 mm □ Desk armrest with long and short pad (only with 0° & 1° camber) Height-adjustable ESY040003 □ Short 250 mm ESY040004 □ Long 310 mm Fix height ESY040005 □ Short 250 mm ESY040006 □ Long 310 mm ESY040007 □ Fix height, without pad ESY040008 ○ Quad release for height adjustable armrest (Not possible with single post height) Armrest accessories ESY040016 □ Therapy tray SW 380 - 480 mm ESY040017 □ Therapy tray flip up SW 340 - 500 mm (assembled to the right side) (Only with armpad) ESY040018 □ Therapy tray flip up SW 340 - 500 mm (assembled to the left side)			
ESY040001 □ Length 250 mm ESY040002 □ Length 360 mm □ Desk armrest with long and short pad (only with 0° & 1° camber) Height-adjustable (only with 0° & 1° camber) ESY040003 □ Short 250 mm ESY040004 □ Long 310 mm Fix height ESY040005 □ Short 250 mm ESY040006 □ Long 310 mm ESY040006 □ Long 310 mm ESY040007 □ Fix height, without pad (Not possible with single post height) Armrest accessories ESY040008 © SY040016 □ Therapy tray SW 380 - 480 mm (Only with armpad) ESY040017 □ Therapy tray flip up SW 340 - 500 mm (assembled to the right side) (Only with armpad) ESY040018 □ Therapy tray flip up SW 340 - 500 mm (assembled to the left side) (Only with armpad)			
ESY040002 □ Length 360 mm □ Desk armrest with long and short pad (only with 0° & 1° camber) Height-adjustable (only with 0° & 1° camber) ESY040003 □ Short 250 mm ESY040004 □ Long 310 mm Fix height ESY040005 Short 250 mm ESY040005 ESY040005 □ Short 250 mm ESY040006 □ Long 310 mm ESY040007 □ Fix height, without pad ESY040008 ○ Quad release for height adjustable armrest (Not possible with single post height) Armrest accessories ESY040016 □ Therapy tray SW 380 - 480 mm (Only with armpad) ESY040017 ESY040018 □ Therapy tray flip up SW 340 - 500 mm (assembled to the right side) (Only with armpad) ESY040018			
Image: Desk armrest with long and short pad (only with 0° & 1° camber) Height-adjustable (only with 0° & 1° camber) ESY040003 Short 250 mm ESY040004 Long 310 mm Fix height ESY040005 Short 250 mm Short 250 mm ESY040005 Short 250 mm ESY040006 Long 310 mm ESY040007 Fix height, without pad ESY040008 Quad release for height adjustable armrest Armrest accessories (Only with armpad) ESY040017 Therapy tray SW 380 - 480 mm ESY040017 Therapy tray flip up SW 340 - 500 mm (assembled to the right side) ESY040018 Therapy tray flip up SW 340 - 500 mm (assembled to the left side)		•	
Height-adjustable ESY040003 Short 250 mm ESY040004 Long 310 mm Fix height ESY040005 Short 250 mm ESY040006 Long 310 mm ESY040007 Fix height, without pad ESY040007 Fix height, without pad ESY040008 Quad release for height adjustable armrest (Not possible with single post height) Armrest accessories ESY040016 Therapy tray SW 380 - 480 mm (Only with armpad) ESY040017 Therapy tray flip up SW 340 - 500 mm (assembled to the right side) (Only with armpad) ESY040018 Therapy tray flip up SW 340 - 500 mm (assembled to the left side)			
ESY040003 Short 250 mm ESY040004 Long 310 mm Fix height ESY040005 Short 250 mm ESY040006 Long 310 mm ESY040007 Fix height, without pad ESY040008 Quad release for height adjustable armrest (Not possible with single post height) Armrest accessories ESY040016 Therapy tray SW 380 - 480 mm (Only with armpad) ESY040017 Therapy tray flip up SW 340 - 500 mm (assembled to the right side) (Only with armpad) ESY040018 Therapy tray flip up SW 340 - 500 mm (assembled to the left side)	I		
ESY040004 □ Long 310 mm Fix height ESY040005 □ Short 250 mm ESY040006 □ Long 310 mm ESY040007 □ Fix height, without pad ESY040008 ○ Quad release for height adjustable armrest (Not possible with single post height) Armrest accessories	ESV040003	5 ,	
Fix height ESY040005 Short 250 mm ESY040006 Long 310 mm ESY040007 Fix height, without pad ESY040008 Quad release for height adjustable armrest (Not possible with single post height) Armrest accessories ESY040016 Therapy tray SW 380 - 480 mm (Only with armpad) ESY040017 Therapy tray flip up SW 340 - 500 mm (assembled to the right side) (Only with armpad) ESY040018 Therapy tray flip up SW 340 - 500 mm (assembled to the left side)			
ESY040005 □ Short 250 mm ESY040006 □ Long 310 mm ESY040007 □ Fix height, without pad ESY040008 ○ Quad release for height adjustable armrest (Not possible with single post height) Armrest accessories			
ESY040005 □ Short 250 mm ESY040006 □ Long 310 mm ESY040007 □ Fix height, without pad ESY040008 ○ Quad release for height adjustable armrest (Not possible with single post height) Armrest accessories		Fix height	
ESY040006 □ Long 310 mm ESY040007 □ Fix height, without pad ESY040008 ○ Quad release for height adjustable armrest (Not possible with single post height) Armrest accessories	ESY040005	•	
ESY040007 □ Fix height, without pad ESY040008 ○ Quad release for height adjustable armrest (Not possible with single post height) Armrest accessories	ESY040006		
Armrest accessories (Only with armpad) ESY040016 Therapy tray SW 380 - 480 mm (Only with armpad) ESY040017 Therapy tray flip up SW 340 - 500 mm (assembled to the right side) (Only with armpad) ESY040018 Therapy tray flip up SW 340 - 500 mm (assembled to the left side) (Only with armpad)	ESY040007	Fix height, without pad	
ESY040016 Therapy tray SW 380 - 480 mm			
ESY040017 Therapy tray flip up SW 340 - 500 mm (assembled to the right side) (Only with armpad) ESY040018 Therapy tray flip up SW 340 - 500 mm (assembled to the left side) (Only with armpad)			
ESY040018	LU1040010		<u> </u>
	ESY040017		
		□ Therapy tray flip up SW 340 - 500 mm (assembled to the left side) (Only with armpad)	



		• = Standard O = No cost option \Box = Cost option	Price in €
		SIDEGUARDS	
SY040009		Plastic regular, detachable (Quickie style)	
		Aluminium sideguards (Easy style)	
ESY040010		without fender	
ESY040012		with fender (only in combination with alu sideguard easy style)	
SY040015		toolheight adjustable armrest (only in combination with alu sideguard easy style, not with angle adj. back)	
ESY040013		Aluminium sideguard streight without fender (1) (Xenon style)	
ESY040014		Aluminium sideguard streight with fender (1) (Xenon style)	
ESY040104		Carbon sideguards with fender (1)	
		FOOTREST & FOOTPLATES	
		Footplates	
ES Y050006	0	Angle adjustable footplates (composite) (pair; only from sw 360mm; LLL: 320-500mm)	
ESY050007		Aluminium Footplate divided (only from seat width 340mm; LLL: 220-510)	
SY050008		Aluminium Footplate platform (not in combination with the ELR; only from seat width 340mm; LLL: 220-510)	
ESY050009		Swing Away mechanism for footboard (only with platform footresr alu; from LLL 390mm)	
ES Y050062		Locking system, platform footplate, aluminium	
		Platform footrest, angle adjustable (only for seat width 320 to 500 mm)	
ESY050010		Aluminium board (XENON performance) (depth adjustable; LLL: 320-480mm)	
ESY050011		Composite board (depth adjustable; LLL: 320-480mm)	
ESY050033		Carbon board (depth adjustable; LLL: 320-480mm) Foot positioning plate (only in combination with Platform)	
ESY050012		Foot positioning plate (only in combination with Platform)	
		Autofolding (only sw 320 to 500 mm)	
ESY050027		Composite board (angle & depth adjustable; LLL: high frame from 350 - 49= mm, low frame from 310 - 460 mm)	
SY050028		Carbon board (angle & depth adjustable; LLL: high frame from 350 - 49= mm, low frame from 310 - 460 mm)	
		300 0 310 0 320 0 330 0 340 0 350 0 360 0 370 380 0 390 0 400 0 410 0 420 0 430 0 440 0 450 460 0 470 0 480 0 500 0 510 etween 220 mm to 350 mm only as high mounted version Issurements in this table are in mm	
	_		
ESY010001	•	FRAME Standard Fixed Frame (70°)	
231010001	•	O Short frame 540 mm (SD 340 - 420 mm) (Not with SD 440-500)	
		O Medium frame 580 mm (SD 340 - 460 mm) (Not with SD 480-500)	
		O Long frame 620 mm (SD 340 - 500 mm)	
ESY010004	0	Tie down labels (crash test)	
ESY070851		Amputee axle position	
		e-mpulse R20	
EMO000203		e-mpulse R20 added (Please use separate OF to order the R20.) e-mpulse R20 mounted (Please use separate OF to order the R20.)	
EMO000204		e-mpulse R20 mounted (Please use separate OF to order the R20.)	
		EMPULSE F55 BUNDLING	
EMO000101	0	With F55 order, not mounted to the wheelchair (Please use separate OF to order the F55.)	
	0	ווייז איז איז איז איז איז איז איז איז איז	
EMO000102	0	With F55 order, mounted to the wheelchair (Please use separate OF to order the F55.)	
		EMPULSE F35 BUNDLING	
EMO000301	0	With F35 order, not mounted to the wheelchair (Please use separate OF to order the F35.)	
EMO000302	0	With F35 order, mounted to the wheelchair(Please use separate OF to order the F35.)	



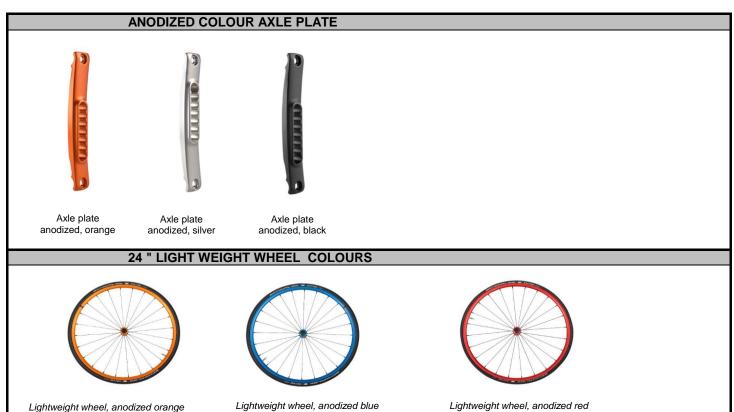
Quickie	Ea	sy 200	
٠	= S	tandard O = No cost option	Price in €
		CENTRE OF GRAVITY (COG) (Measured from front of back post; choose only	one option)
ESY070250			
ESY070450			
ESY070650			
ESY070850	0	85 mm	
		FRAME ACCESSORIES (Choose either tip assist or anti- tip tub	es, not both)
		Tip assist (step tube)	
ESY090001		Left	
ESY090002		Right	
ESY090003		Pair	
ESY090004		Crutch holder with Velcro (only in combination with tip assist)	
ESY090005		Transit wheels	
		Anti-tip tubes swing-away	
ESY090006		Left	
ESY090007		Right	
ESY090008		Pair	
ESY090211		PREPARATION FOR ATTITUDE ADD-ON BIKE Preparation for ATTITUDE, w/o ATTITUDE order (1) (docking pins assembled) (please include Attitude OF)	
ESY090211 ESY090212	0	Preparation for ATTITUDE, with ATTITUDE order (1) (docking pins assembled; ATTITUDE order seperately) (please include Attitude OF)	
		FORKS (compare with your choice on the first page)	
ESY080001	0	Fork standard, black (Carbotecture for 111 mm) (not with powwer add ons)	
		Orange Silver Red Blue	
ESY080029	0	Castor fork, Aluminium, black	
		ESY080042 🛛 Colour Cast. Fork Silver	
ESY080002		Fork with quick release axle for castors	
		CASTOR (compare with your choice on the first page)	
ESY080003	0	CASTOR (compare with your choice on the first page) Solid (for 4" & 5" only 45 mm fork version) All caster sizes	-
ESY080004		Solid (for 4 S only 4 S initial for k version) All caster sizes Soft solid (for 45 mm fork version only) (Only for 5" & 6"; not with Frog Leg)	-
ESY080004		Pneumatic (Only for 5 & 6 , not will ridg Leg)	-
ESY080005		Solid Light ups (Not available for 6"/7")	76€
20100000		stor with aluminium rim, silver	100
ESY080006		Solid (Only for 4" and 5")	103€
ESY080007		Soft roll (Only for 4" and 5"; 45 mm fork only)	648€
		Colour, rim: Black Orange Red Blue	53€
		REAR WHEELS (compare with your choice on the first page; choose only one wheel type)	
E01/070004	0	NOTE: for users with higher user weight than 100 kg, we recommend cross spoked wheels	
ESY070001	0	Universal, cross spoked Wheels (22"; 24"; 26")	
ESY070002 ESY070003	0	Design Wheels (24"; 26") Liebtweight Wheels (22"24"/25"; may upper weight; 125 kg)	
	0	Lightweight Wheels (22"/24"/25"; max. user weight: 125 kg) Proton Wheels (22"/24"/25"; max. user weight: 100 kg)	
ESY070004		Proton Wheels (22"/24"/25"; max. user weight: 100 kg) Spinergy Wheels (24"; 25")	
ESY070005 ESY070006		Spinergy wheels (24; 23) Rear wheels with drum brake (22"; 24")	
ESY070007		Mountain Bike wheels (only with 24", mountain bike tyres & aluminium rim, black coated)	
ESY070008		Additional mountain bike wheels pair (only with 24"; comes always with mountainbike tyres)	
2010/0000		e arm drive 22" & 24"; only with stainless steel handrim and 0° camber	
ESY070009		Left side	
ESY070010		Right side	
ESY070011		Omit Rear Wheels	
		TYRES (choose only one tyre type)	
ESY070015	0	Schwalbe Right Run (Not in 25")	
ESY070107		Schwalbe One (Not in 22")	
ESY070018		Full Poly Tire Proton / Light Weight wheel only 24" & 25"; Spinergy wheels only with 24"; not with Mountainbike wheel)	
ESY070019		Schwalbe Marathon Plus Evolution (Not in 22")	41 a. a.
		For more informa www.SunriseMedic	
		© Sunrise Medical	
L			

FRAME	ACCESSORIES			
Tip assist left	Anti-tip tubes SA			
REAR W	/HEELS			
Universal Cross spoked	Design Wheel	Light weight wheel	Proton Wheel	Spinergy Wheel
Right Run		Schwalbe One	Marathon Plus (puncture proof)	With the sear wheel
				© Sunrise Medical 2025

Quickie	Easy	/ 200		
•	= Sta	indard $O = No \text{ cost option}$ $\Box = Cost option$	Price in €	
		HANDRIM		
ESY070030	0	Aluminium silver anodized		
ESY070031	0	Aluminium silver powdercoated		
ESY070032		Coloured aluminium pushrim. colour code:		
ESY070033	0	Stainless steel		
ESY070034		Titanium (not with 22"; 25" only in combination with Spin	nergy)	
ESY070035		Titanium clear powdercoated (not with 22"; 25" only in combination with Spin	nergy)	
ESY070036		Supergrip (22" only with universal and drum brake with	heels)	
ESY070037		Maxgrepp (only with 22" & 24", only handrim mounting	ı wide)	
ESY070212		Handrims, Ellipse 3R, black (ergonomic handrims with rubber-strip; only 24" and	ıd 25")	
ESY070038		Handrim cover (not with 25", Supergrip.Maxe	grepp)	
	Han	drim mounting		
ESY070050	•	Close (12 - 17mm) (not with Maxe	grepp)	
ESY070051	0	Wide (27mm) (Not with light weight, Proton & Spinergy wheel and alu har	ndrim)	
ESY070052		Extra Close (7mm) (only with stainless steel, only with 24" Design & Universal	wheel	
		not in combination with Spinergy, Proton and Lightweight Wheels and stainless steel Har	ndrim)	
		WHEEL CAMBER (choose only one of the choose only on the choose on the choose only on the choose on the ch	option)	
ESY070053	•	0°		
ESY070054		1° (Not in combination with one arm	drive)	
ESY070055		2° (Not in combination with desk sideguard; one arm	drive)	
ESY070056		3° (Not in combination with desk sideguard; one arm	drive)	
ESY070057		4° (Not in combination with desk sideguard; one arm	drive)	
		SPOKE GUARDS (only available in 22" & 24") (Not with Spinergy Who	eels)	
ESY070060		Transparent		
		ESY070073		
ESY070063		Princess ESY070085 Jungle Fever		
ESY070064		Happy Lions ESY070087 Feather		
ESY070065		Monkeys ESY070076 Pirates		
ESY070066		Oriental ESY070089 Chrome wheel		
ESY070067		Superhero ESY070078 G Graffiti		
ESY070068		Hot wheels ESY070079 Basketball ESY070090 Basketball 2		
ESY070069		Pool ESY070080 Flying water		
ESY070070		Silk ESY070091 Space		
ESY070071		Tiger ESY070082 Zebra		
		WHEEL LOCKS (Choose only one option)		
ESY060001	0	Standard wheel lock		
ESY060002		Knee lever wheel lock		
EAY060023		Compact wheel lock EVO		
ESY060004		Extension for knee lever wheel lock, slip-on, swing-away (Only on kneeleaver wheel	l lock)	
		arm wheel lock		
ESY060005		Left side		
ESY060006		Right side		
		ACCESSORIES		
ESY090010	٠	Tool kit		
ESY090011		High pressure pump		
ESY090012		Air pump		
ESY090013		Back pack		
ESY090016		Mobile phone bag		
(1)	-	with forks for power add on, not with SB 320, 480-54 0mm, not with SH front 430-490 mm,	For more information	
	not		www.SunriseMedi © Sunrise Medica	
			Same and the second	1 2023



	200							
-	= Standard	0 = 1	lo cost option	□ = Cost option				Price in €
	COLOURS (1)			r catalogue to review your colour ch	oice			11100 111 0
		andrim	Hub/rim		Frame	Handrim	Hub/rim	
	гаше п	anunn			Flame	Hanunin		
2 Brilliant Silver	0			27 Graphitemetallic	0			
3 Silver Matt				29 Black	0			
6 Sun Yellow	0			31 Matt Black	0			
4 Blue	0			32 Signal White	0			
5 Brilliant Marine	0			33 Pink	0			
6 Matt Marine				34 Dark Chocolate Metallic				
9 Brilliant Purple	0			35 Skyblue				
1 Red Ruby	0			36 Cyan-Metallic				
2 Brilliant Red				37 Marsred (Orange)				
3 Matt Red				40 Kiwi				
4 Tutti Frutti Orar				41 Flamingo-Glitter				
	igo o			42 Matt-Anthracite	0			
				46 Mamba Green (new)				
				to Mamba Oreen (new)				
0								
I) Handrim: only				only for universal wheel				
	STICKER CC		S					
SY100550 O	Sticker colour - I							
SY100551 O	Sticker colour -	silver						
	Anodized col Black	our axl	e plate					
	Silver							
	orange							
	orango							
		VEIGH	WHEEL COLO	DURS (anodized)				-
• SY100336	Black							
	Anodized, orang	je						
SY100337 SY100338	Anodized, blue							
SY100338	Anodized, red							
Comments for	special build	:						
Examples of avai	lable build 4 me	options						
bduction frame fi	xed (Build 4 ME #	<i>‡</i> 0762)					built	4 me
ack height 500-5	50 mm (Build 4 N	1E # 032	0)					
ront SH 550 mm	(Build 4 ME # 08	23)						
4"/5" solid castors	with alu rim red	or blue a	nodized (FMG-MG0	1-2994-01)				
			,					
Easy 200 - B	ase Price							
	ase Price							
Option price								
Dption price Packaging and Exclusive VAT								
Dption price Packaging and Exclusive VAT /AT.								
Easy 200 - B Option price Packaging and Exclusive VAT (AT. Fotal Price	transport							
Dption price Packaging and Exclusive VAT /AT. Fotal Price Sunrise Medical O	transport Customer servic		aw Gorzów Wilko	Polen				
Option price Packaging and Exclusive VAT (AT. Total Price Funrise Medical O	transport Customer servic czaka 114a,66 40		aw, Gorzów Wikp.	Polen E-mail: cs.pl@sunrise-mee	lical pl		/.SunriseMe	



Lightweight wheel, anodized orange

Lightweight wheel, anodized blue